

SERIES 'HB' VERTICAL PUMPS

P-302T



HIGH EFFICIENCY AND LOW ENERGY USAGE FOR:

WASTES / ACIDS / PLATING / CHEMICALS

- Flows to 140 U.S. GPM or 130 ft.TDH @ 60 Hz (450 LPM or 28m @ 50 Hz)
- Corrosion resistant, CPVC construction (See a chemical resistance chart)
- Pump lengths: 2 ft. to 12 ft. (.6m to 3.6m)
- Water or product lubricated bearings
- Chemical duty motor

Sealed oversized bearings, cast iron end bells, liquid/ vapor seal and slinger, corrosion resistant two-part epoxy finish, stainless steel nameplate, 1.15 service factor at 50 and 60 Hz.

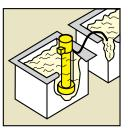
- Centrifugal quiet, vibration-free
- Shaft vapor seal protects motor bearings and atmosphere
- NPT or BSP connections

The Series 'HB' Sump Pump features corrosion resistant construction for deep sumps and chemical transfer. A stainless steel shaft sleeved in CPVC offers unmatched strength and chemical resistance. A vapor seal between the rotating shaft and the pump column protects the motor and motor bearings.

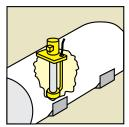
The shaft bearing and liner are positively lubricated with the product being pumped or clean water from a

separate source by means of the bleed line. A spiral flush groove in the rotating bearing ensures a uniform flow of liquid across the bearing surface. The bearing liner is made of a special fluoride-resistant ceramic.

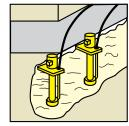
A suction extension can be utilized to pump to depths below impeller level. Thus, a shorter pump can be used, reducing shaft length and the number of bearings required.



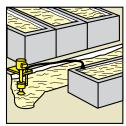
CHEMICAL TRANSFERRING



STORAGETANK



DEEP STANDBY PUMPING when priming not possible



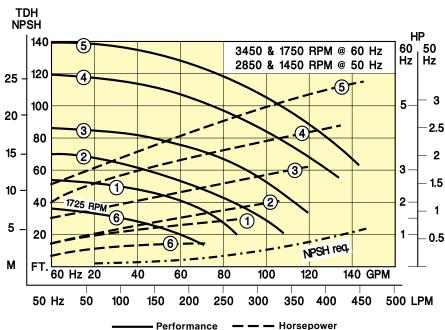
SUMP DRAINING and WASTE TREATMENT

WWW.SERFILCO.COM • (800) 323-5431 • 2900 MacArthur Blvd., Northbrook, IL 60062 U.S.A

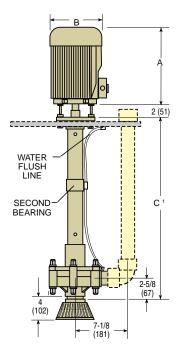


SERIES 'HB' PUMPS SPECIFICATIONS

26



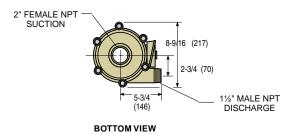
DIMENSIONS - Inches (mm)



HORSE-	RPM	NEMA	А		E	3	SHIP. WT ²		
POWER	@ 60 Hz	FRAME	inches	mm	Inches	mm	lbs.	kg.	
1.0	1725						103	47	
1.5	1725	143TCZ	9-7/8	251	9-5/8	244	102	46	
1.5	3450						102	46	
2.0	3450	145TCZ	9-7/8	251	9-5/8	244	106	48	
3.0	3450	182TCZ	11-7/8	302	10-3/4	273	116	53	
5.0	0.450	404707	10 1/1	0.07			138	63	
7.5	3450	184TCZ	13-1/4	337	11-1/4	286	151	68	

¹ Pump length (C) and mounting plate dimensions are as ordered

² Approx. weight of 2 ft. (.6m) pump with square mounting plate. Add 4½ lbs. (2.0 kg.) per foot (.3m) of additional pump length above 2 feet (.6m).





27

P-302T

Standard models are constructed of CPVC with high purity chemical resistant graphite or Rulon® (glass filled PTFE) bearing and silica-free ceramic liner for fluoride resistance. Includes polyethylene suction strainer. Elastomer "O"-rings are EPDM (ethylene propylene) with Viton® optional. Impeller is fully enclosed for maximum efficiency. Pump shaft is 303 stainless steel sleeved in CPVC, so complete pump assembly offers non-metallic solution contact except for titanium fasteners at each bearing. Hastelloy® C276 fasteners are optional. Standard pumps are suitable for 140°F (60°C) maximum. High temperature models to 160°F (71°C) are available as single graphite bearing pumps only. Pump lengths are available as listed in one foot (.3m) increments only. The bleed line provides pressurized water or pumped solution to the bearings. (Each bearing requires 10 PSI.) Standard is external water flush. Product flush may be specified. All models are wet tested before shipment. Series 'HB' pumps can provide up to 9 ft.(2.7m) suction lift under certain conditions.

TO ORDER, use Price Code Number

For standard 24" - 60" pump / motor combinations, select model from TABLE I. For other combinations, select components from TABLE II.

TABLE I

	24" PUMP		36" PUMP			
FLOW CURVE NO.	MODEL	PRICE CODE NO.	MODEL	PRICE CODE NO.		
1	HB1½CE1-24"C-CG*_ºF-D1.5	41-1024A	HB1½CE1-36"C-CGºF-D1.5	41-1034A		
2	HB1½CE2-24"C-CG*_ºF-D2.0	41-2024B	HB1½CE2-36"C-CG*_ºF-D2.0	41-2034B		
3	HB11/2CE3-24"C-CG*_ºF-D3.0	41-3024C	HB1½CE3-36"C-CG*_ºF-D3.0	41-3034C		
4	HB1½CE4-24"C-CG*_ºF-D5.0	41-4024D	HB1½CE4-36"C-CG*_ºF-D5.0	41-4034D		
5	HB11/2CE5-24"C-CG*_ºF-D7.5	41-5024E	HB1½CE5-36"C-CG*_ºF-D7.5	41-5034E		
6	HB1½CE5-24"C-CG*_°F-H1.0	41-5024G	HB1½CE5-36"C-CG*_ºF-H1.0	41-5034G		

	48" PUMP		60" PUMP			
FLOW CURVE NO.	MODEL	PRICE CODE NO.	MODEL	PRICE CODE NO.		
1	HB1½CE1-48"C-CGx2ºF-D1.5	41-1045A	HB1½CE1-60"C-CGx2ºF-D1.5	41-1055A		
2	HB1½CE2-48"C-CGx2°F-D2.0	41-2045B	HB1½CE2-60"C-CGx2°F-D2.0	41-2055B		
3	HB1½CE3-48"C-CGx2_*_ºF-D3.0	41-3045C	HB1½CE3-60"C-CGx2*_ºF-D3.0	41-3055C		
4	HB1½CE4-48"C-CGx2_*_ºF-D5.0	41-4045D	HB1½CE4-60"C-CGx2*_ºF-D5.0	41-4055D		
5	HB1½CE5-48"C-CGx2*_ºF-D7.5	41-5045E	HB1½CE5-60"C-CGx2*_ºF-D7.5	41-5055E		
6	HB11/2CE5-48"C-CG*_ºF-H1.0	41-5044G	HB1½CE5-60"C-CGx2_*_ºF-H1.0	41-5055G		

*Include operating temperature in model number.



TABLE II

Determine pump-motor model for a specified GPM, TDH, length, bearing and specific gravity. Select performance point on curve and size HP from corresponding number dotted line vertically above or below performance point.

Read required HP at right ordinate and multiply by specific gravity. Select pump model components and Price Code Numbers from Table II.

EXAMPLE:	
PUMP	

PUMP	+	IMPELLE
HB 1½CE	+	2

+ 48"C 2

ER + LENGTH + BRG & LINER + MOTOR = PRICE CODE NO. + CRX2-90°F +

D1.5 = 41-2042A

PUM	Р	IN	PELLE	R	PUMP		PUMP				PUMP							
	PRICE	FLOW	ADDT	o					ADD T			NO.	то.		TEFC -	230-460V/3/		
MODEL	CODE	CURVE	MODEL	CODE	FT.	m	RPM	BRGS	MODEL	PRICE	MATERIAL	OF	OF		PRICE		ADD TO MODEL)
	NO.	NO.	PRICE	NO.						NO.		ADD	MODEL	CODE NO.	RPIVI	(HP)	PCN	
HB1½CE	41-	1	1	1 2	2	.6	1725/1450 3450/2850	1	24"C	02	CERAMIC	1	CR-*°F	1		D1.5	A	
		3 4	3 4	3 4	3	.9	1725/1450 3450/2850	1	36"C	03	& RULON ¹	2	CRx2-*°F CRx3-*°F	2	3450/ 2850	D2.0 D3.0	B C	
		5 & 6	5	5	4	1.2	1725/1450	1	48"C	04	CERAMIC	1	CG-*°F	4	2000	D5.0 D7.5	D E	
					5	1.5	3450/2850 1725/1450	2	60"C	05	& GRAPHITE	2 3	CGx2-*°F CGx3-*°F	5 6	1725/ 1450	H1.0 H1.5	G H	
	BSP fitti plosion	0	'	rs,	6	1.8	3450/2850 1725/1450 3450/2850	2	72"C	06				lude operating temperature ir odel number.				
moto	or starte Dri-Stop	rs, leve	l contro	- /	7	2.1	1725/1450 2850	2	84"C	07	² 230-380/4	15V/3	/50					
for exte	'				8	2.4	1725/1450 2850	3	96"C	08								
Sales L	Departn	nent for	approp	riate	9	2.7	1725/1450	3	108"C	09								
	b	ulletin.			10	3.0	1725/1450	3	120"C	10								
					11	3.3 3.6	1725/1450 1725/1450	3	132"C 144"C	11 12								
					12	0.0	1723/1430	13	1440									



DESCRIPTION	ADD SUFFIX TO MODEL	ADD TO PRICE CODE NO.		
Viton "O"-rings (installed)	V	V		
Hastelloy C276 fasteners	HC	Х		
High temperature for single bearing pumps to 160°F (71°C). Use graphite bearing.	HT	Т		

DESCRIPTION	ADD SUFFIX TO MODEL	USE SEPARATE PRICE CODE NO.		
PVC mounting plate with 11/zNPT CPVC discharge pipe assembly (same length as pump) Square - 20" x 20" x 1" (508 x 508 x 25.4mm) Round - 20" dia. x 1" (508 dia. x 25.4mm)	-SD -CD	41-0630A 41-0631A		
Suction extension - 2" NPT CPVC pipe, threaded both ends	-K12" -K24" -K36"	41-0633 41-0634 41-0635		